مجموعة تداول السعو<mark>دية</mark> Saudi Tadawul Group



23 October 2023







Eng. Khalid Alhussan Group Chief Executive Officer



Sharukh Qurashi Group Chief Financial Officer



Haitham Al Shathri Group Head of Investor Relations



**Lee Hodgkinson**Group
Chief Legal Officer



# Key Performance Review



## **Key Market Highlights**

(As of 30 September 2023)

#### **Market Capitalization**

Main Market & Nomu - Parallel Market

11,457.8 (SAR Billion)

\$3,055.4 (USD Billion)



**Listed Securities** 

(Including REITs)

230

67

(Main Market) (Nomu Market)

#### **Total Value Traded**

Main Market & Nomu - Parallel Market

980.6 (SAR Billion)

\$261.5 (USD Billion) 30.6%

Y-o-Y



Listed

**Bond & Sukuk** 

67

(Government)

(Corporates)

#### Average Daily Traded Value "ADTV"

Main Market & Nomu - Parallel Market

5.4 (SAR Billion)

\$1.4

30.2%

(USD Billion) Y-0-Y

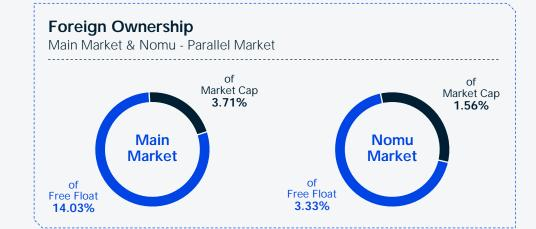


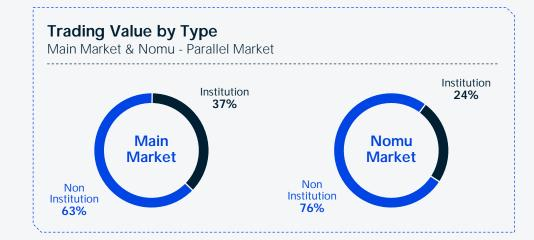
#### Listed **Funds**

(CEFs)

(ETFs)

8

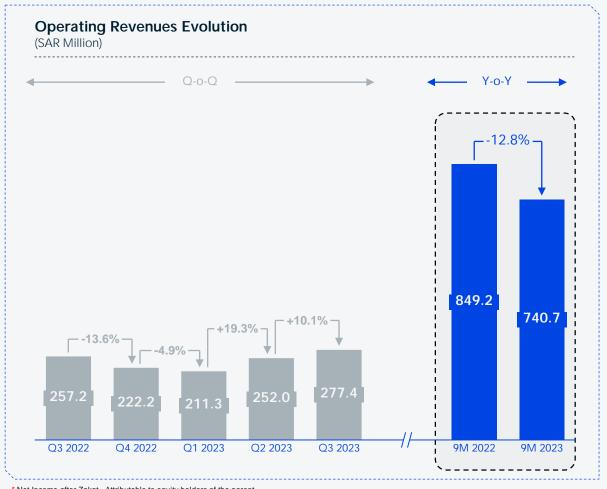






#### **Key Financial Performance Indicators**

(As of 30 September 2023)









#### **EBITDA**

265.5 (SAR Million)

70.8\$ (USD Million)

**38.1%** Y-o-Y



2.49 (SAR)

0.66\$ (USD)

18.8% Y-o-Y



Net Income after Zakat - Attributable to equity holders of the parent.

<sup>\*\*</sup> Earnings per Share: Net income attributable to equity holders of the parent / Number of Shares



# **Business Performance** Review

# Saudi Exchange Key Highlights

**EDAA**Key Highlights

Registry



Derivatives

Clearing



**278** 

(Equities)

19

(REITs)

(CEFs)

8

(ETFs)

**Equity Options** 

(2023+)

**Development** 

Pipeline

#### Capital Raised(1)

(Main Market & Nomu - Parallel Market)

9,092.69

**Derivatives Products** 

\$2,424.72

(SAR Million)

Index

**Futures** 

(USD Million)

Single

Stock

**Futures** 

Securities Transfers

Depository

153,823

New Account Openings

Settlement

162,199

Safekeeping

**Pledges** 

1,615

Issuances 61

New

**Corporate Actions** 

62

Assets Under Custody

12+

(SAR Trillion)

Derivatives Clearing Members<sup>(1)</sup>

10

Cash Market

Clearing

994.13

**Products** 

Value of Cleared

Repo clearing

(SAR Thousand)

Cash Market Clearing Members<sup>(1)</sup>

38

Collaterals Under Management<sup>(2)</sup>

38+

(SAR Billion)

MT30 Index Futures contracts cleared

**228** 

REPO Clearing members<sup>(3)</sup>

6



- Considering collaterals relating to the derivatives market only.
- (3) GCM's only service

(1) Capital raised through IPOs

**Product Offering** 

7



#### **Key Updates on Saudi Capital Market**



Memorandum of Understanding signed with Shanghai Stock Exchange



Memorandum of Understanding signed with The Central Securities Depository of Türkiye

تداول السعودية

The first Market Makers were introduced for Equities and Derivatives



## Saudi Exchange Launches Tadawul Size Indices and IPO Index



#### Tadawul Large Cap Index

Large companies based on market capitalization, represents 70% of the free float market cap



#### Tadawul Small Cap Index

small companies based on market capitalization, representing the remaining 10% of the free float market cap



#### Tadawul IPO Index

Tracks companies listed on the Saudi Exchange on the last five years



#### Tadawul Medium Cap Index

Medium sized companies based on market capitalization, represents 20% of the free float market cap



# Muqassa increases accepted composition limit and Non-Cash Collateral eligibility

The recent enhancement allows members to benefit from the increase of the composition limit accepted as non-cash collateral up to 20% and assets with maturity dates up to 10 years, as part of promoting the development of the debt market

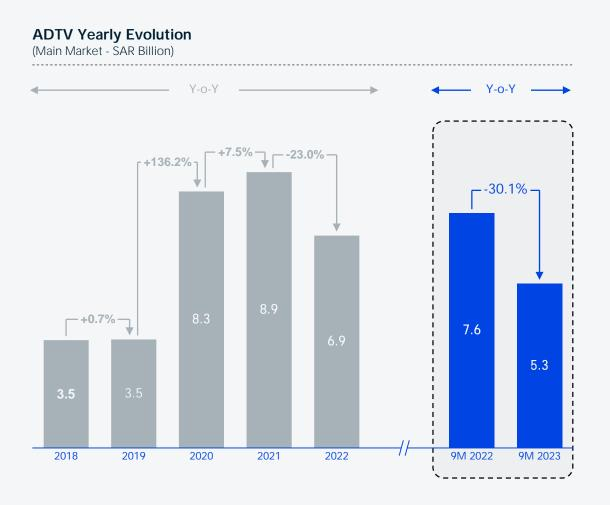


# Financial Performance Review



## Average Daily Trading Value "ADTV"

(Main Market - SAR Billion)



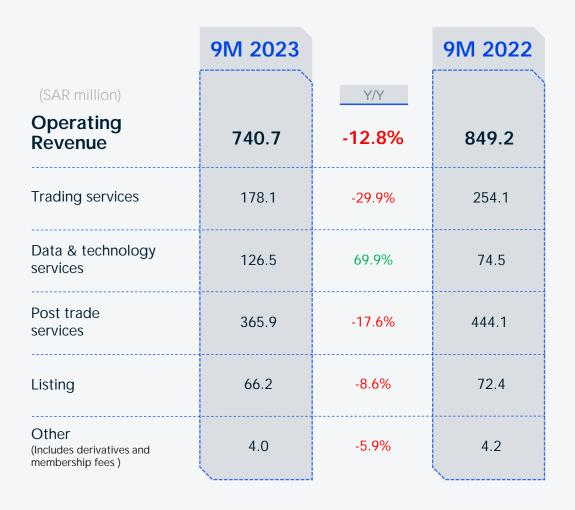
#### **ADTV Quarterly Evolution**

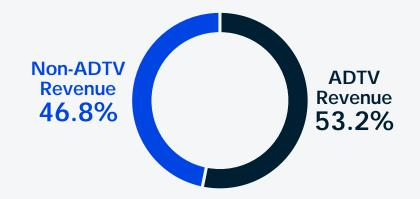






## **View on Operating Revenue**



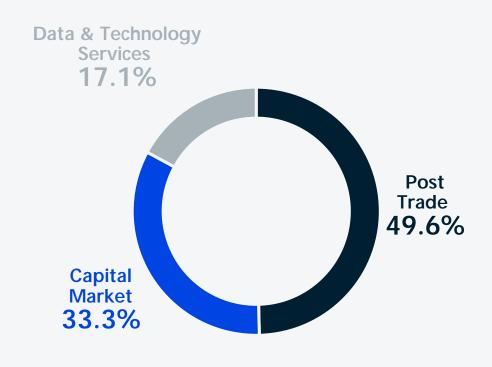


	9M 2023		9M 2022
(SAR million)		Y/Y	
Operating Revenue	740.7	-12.8%	849.2
ADTV Revenue	393.8	-27.3%	541.6
Non-ADTV Revenue	346.8	12.8%	307.6



## View on Segmental Information

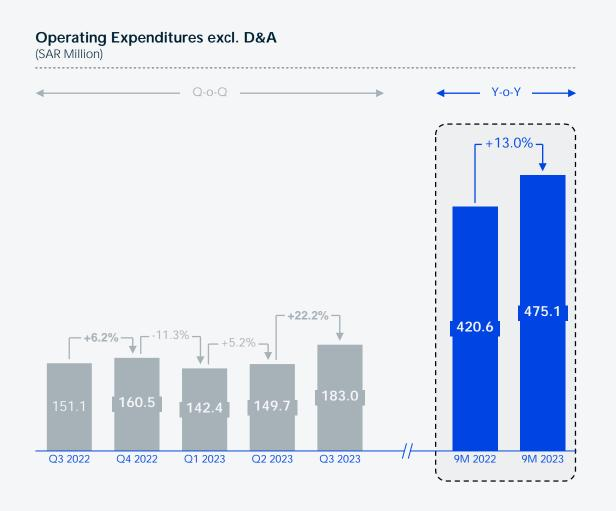


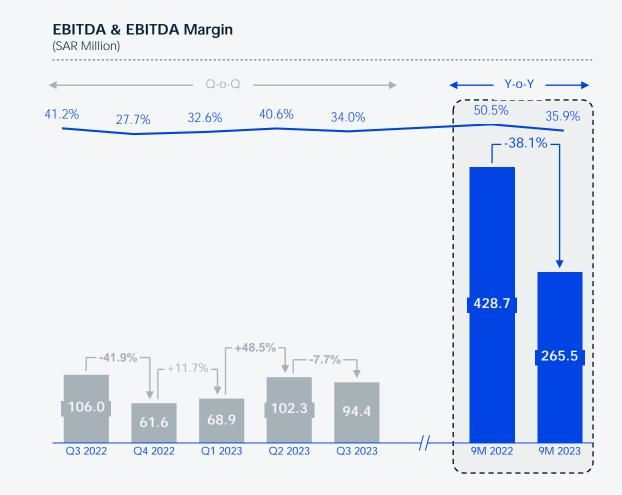


- Capital Markets revenue decreased 25.0% YoY owing to lower trading revenue driven by the decrease in trading values which contracted by 30.1%.
- Data & Technology revenue increased 69.9% YoY driven by the increase in market information services and Wamid's co-location services as well as the revenue contribution of DFN company, which was consolidated effective from May 7<sup>th</sup>.
- Post-Trade revenue decreased 17.6% YoY mainly driven by the decrease in trading values which contracted by 30.1%.



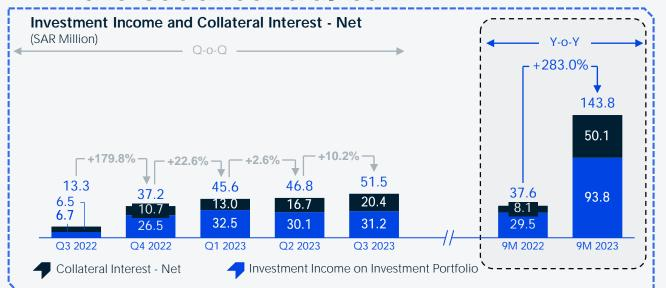
EBITDA decreased 38.1% YoY reaching SAR 265.5 million in the 9 months of 2023 compared to SAR 428.7 million in the same period of 2022, due to the decrease in the Group's operating revenue against growth in the Group's operating expenditures.

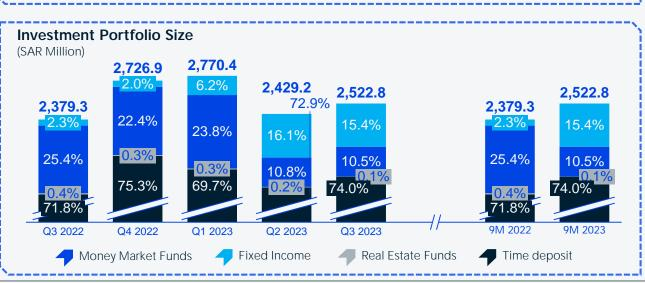






# 283% increase in investment income YoY is attributed to the higher interest rates market levels and collateral margins funds invested at SAMA, the Saudi central bank.





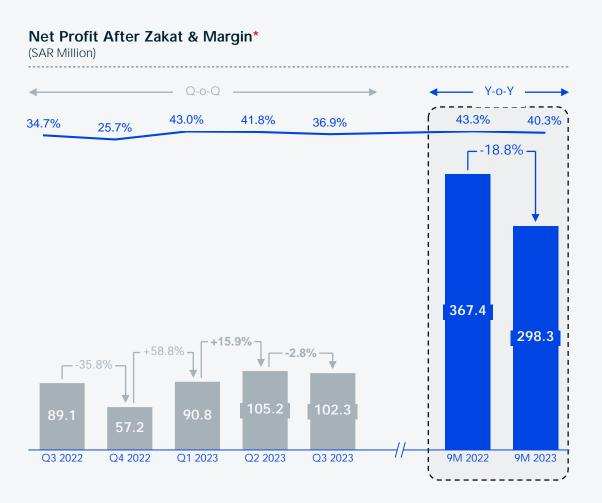


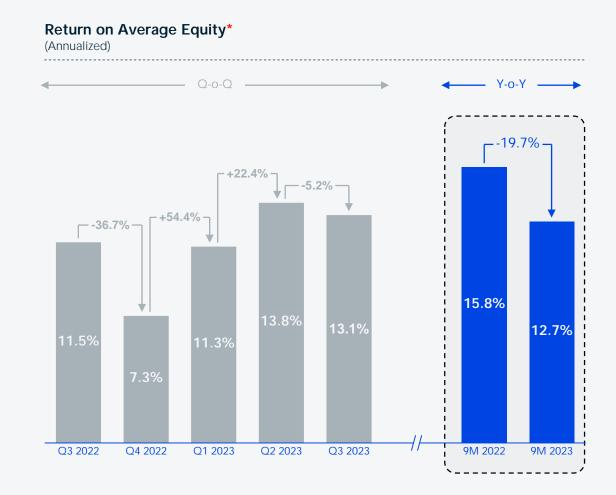
#### **Investment Portfolio Size**

<b>Money Mar</b>	ket Funds		
265.9 (SAR Million)	\$70.9 (USD Million)	<b>56.1%</b> Y-o-Y	
Fixed Incon	ne		
<b>388.0</b> (SAR Million)	\$103.5 (USD Million)	<b>598.4%</b> Y-o-Y	
Real Estate	Funds		
2.0 (SAR Million)	\$0.5 (USD Million)	80.3% Y-o-Y	
Time depos	it		
1,867.0 (SAR Million)	\$497.9 (USD Million)	9.3% Y-0-Y	4



# Net Income After Zakat at SAR 298.3m with margin of 40% in the 9 months of 2023 and SAR 367.4m with margin of 43% in the same period of 2022





<sup>\*</sup> Attributable to equity holders of the parent

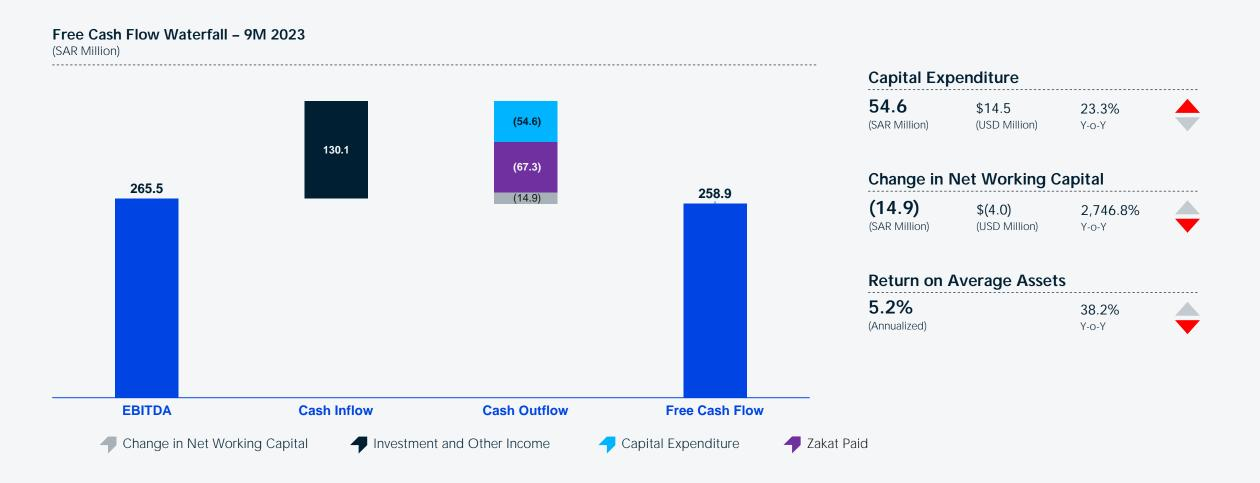


#### Net Profit After Zakat Movement





### **Strong Cash Flow Conversion of 98%**



# A&Q

# Appendix

# Key Messages

- National Champion and Integral to Vision 2030
- ü Differentiated Business Model Integrated, Scalable, Diverse
- Undisputed Centre for Regional Capital Formation
- **Unit of Superior Financial Performance**
- **U** Seasoned Leadership Team with Track Record of Delivery
- **Massive Growth Opportunities Ahead**



## Sustainability / ESG

As of 2022

of listed companies on the Main Market issuing ESG disclosure

women on the Board of Directors

12.5%

women in senior management position

45 Average training hours per employee

We aim to accelerate the achievement of our ambition to be among the world's top three exchange groups through a three-tiered approach integrated in our sustainability Framework:

Achieving world-class environmental, social and governance (ESG) performance

Working with our issuers to adopt ESG management

Accelerating the market shift towards sustainability through an expanding range of our ESG/sustainability-related services and products

The Group has identified the following six of the SDG targets to focus on out 17 goals in its sustainability programs













## Our Sustainability Framework



## Continuously elevate the sophistication of the Saudi capital market

Invest in and develop the infrastructure required for world-class sophisticated market



## Lead the market towards ESG adoption and disclosure

Accelerate our efforts to encourage the widespread adoption of sustainability management and ESG disclosures



#### **Promote integrity**

Continue to govern the Group with achieving best practices through compliance and governance standards



## Address climate change and foster a circular carbon economy

Achieving a Net Zero and creating the market infrastructure for a circular carbon economy



## Become a global hub for debt-related sustainable finance

Aim to enhance the Group's debt capital market offering and global attractiveness by advocating and supporting sustainable finance issuance



## Support the talent that drives market progress

Be a leading advocate and performer in gender equality in the region and intensify ESG-focused trainings to drive markets towards a more sustainable future

## **STG Strategy Execution**

# Dual mission to become a global leader



Complete and support core regional market activities



Advance into a central access point to compete globally

## 0

#### **STG** strategy framework





## **Balance Sheet Snapshot**

(SAR Thousands)	9M 2023	9M 2022	Y-o-Y %
Total Assets	7,541,978	8,049,287	-6.30 ▼
Total Liabilities	4,459,965	4,949,423	-9.89 ▼
Total Shareholders Equity ( excluding Minority Interest)	3,082,013	3,099,864	-0.58 ▼
Total Liabilities and Shareholders Equity	7,541,978	8,049,287	-6.30 ▼



### **Income Statement Snapshot**

(SAR Thousands)	9M 2023	9M 2022	Y-o-Y %
Total Revenue (Sales/Operating)	740,653	849,241	-12.79% ▼
Net Profit before Zakat and Tax	341,875	420,814	-18.76% ▼
Zakat	43,596	53,391	-18.35% ▼
Net Profit after Zakat and Tax	298,290	367,423	-18.82% ▼
Total Comprehensive Income	298,290	367,423	-18.82% ▼
Profit per Share	2.49	3.06	

# Cash Flows Snapshot

2023 9m 2022	Y-o-Y %	
,967 380,216	-40.31% ▼	
740) 2,002,547	-102.53% ▼	
.544) (369,853)	-9.82% ▼	
3,826 86,197	2358.11% 🛕	
1,509 2,099,108	-6.56% ▼	
8	380,216 740) 2,002,547 5,544) (369,853) 8,826 86,197	7,967 380,216 -40.31% ▼ 740) 2,002,547 -102.53% ▼ 7,544) (369,853) -9.82% ▼ 8,826 86,197 2358.11% ▲

Key Metrics	9m 2023	9m 2022	Y-o-Y %
ROaE (Annualized) attributable to Equity holders of the Parent	12.7%	15.8%	19.7% ▼
ROaA (Annualized) attributable to Equity holders of the Parent	5.2%	8.5%	38.2% ▼

# Listings in Q3 2023

#	Issuer Name	Market	Size (shares and units)	CMA Approval Date	Note
1	Lumi Rental Co.	Main Market	16,500,000	29 Mar 2023	Listed on 25 Sep 2023
2	Al Rashid Industrial Co.	Nomu Market	Direct Listing	05 Jun 2023	Listed on 12 Sep 2023
3	Munawla Cargo Co.	Nomu Market	200,000	21 Jun 2023	Listed on 11 Sep 2023
4	Paper Home Co.	Nomu Market	Direct Listing	22 Jun 2023	Listed on 04 Sep 2023
5	Dar Almarkabah for Renting Cars Co.	Nomu Market	500,000	20 Jun 2023	Listed on 29 Aug 2023
6	Marble Design Co.	Nomu Market	600,000	27 Mar 2023	Listed on 08 Aug 2023
7	Professional Medical Expertise Co.	Nomu Market	1,050,000	27 Mar 2023	Listed on 26 Jul 2023

# **Current IPO Pipeline**

#	Issuer Name	Market	Size (shares and units)	Subscription Period	CMA Approval Date
1	Riyal Investment & Development Co.	Nomu Market	720,000	1-5 Oct.	05 Jun 2023
2	Clean Life Company	Nomu Market	300,000	1-5 Oct.	05 Jun 2023
3	Atlas Elevators General Trading & Contracting Co.	Nomu Market	1,200,000	10 -14 Sep.	05 Jun 2023
4	Fad International Company	Nomu Market	240,000	*	05 Jun 2023
5	Tejoury Company	Nomu Market	1,818,182	*	20 Jun 2023
6	Lana Medical Company	Nomu Market	720,000	*	20 Jun 2023
7	United Mining Industries Company	Nomu Market	1,750,000	26 Sep – 2 Oct.	20 Jun 2023
8	Ades Holding Company	Main Market	338,718,754	26 – 28 Sep.	21 Jun 2023
9	Arabian Centres's Debt Instruments Program	Debt Market	-	*	21 Jun 2023

# **Current IPO Pipeline**

#	Issuer Name	Market	Size (shares and units)	Subscription Period	CMA Approval Date
10	SAL Saudi Logistics Company	Main Market	24,000,000	11 – 13 Oct.	21 Jun 2023
11	Intelligent Oud Company For Trading	Nomu Market	325,000	10 -12 Sep.	21 Jun 2023
12	Riyadh Steel Company	Nomu Market	1,000,000	*	21 Jun 2023
13	Al Dyar Al Arabia for Real Estate Development Co.	Nomu Market	2,250,000	*	21 Jun 2023
14	Mulkia Investment Company	Nomu Market	1,300,000	22 -30 Oct.	22 Jun 2023
15	Osool & Bakheet investment Company	Nomu Market	1,500,000	15 -19 Oct.	22 Jun 2023
16	Armah Sports Company	Nomu Market	4,927,958	*	22 Jun 2023
17	WSM for Information Technology Company	Nomu Market	390,000	*	25 Sep 2023
18	Al-Modawat Specialized Medical Company	Nomu Market	475,000	*	28 Sep 2023
19	View United Real Estate Development Company	Nomu Market	600,000	*	28 Sep 2023

# Disclaimer

All information included in this document is has been prepared solely to be used to present general information and financial results of Saudi Tadawul Group Holding Company (the "Group"). By attending the earnings call meeting or accessing this presentation, you agree to be bound by the following limitations:

All information included in this document is for general use only and has not been independently verified, nor does it constitute or form part of any invitation or inducement to engage in any investment activity, nor does it constitute an offer or invitation or recommendation to buy or subscribe for any securities in the Kingdom of Saudi Arabia, or an offer or invitation or recommendation in respect of buying, holding or selling any securities of the "Group".

The "Group" does not provide any warranty, express or implied, is made, and no reliance should be placed by any person or any legal entity for any purpose on the information and opinions contained in this document, or its fairness, accuracy, completeness or correctness.

All the information on this Earning Presentation is subject to change, update, revision, verification and amendment and such information may change materially without any prior notice by the "Group". The "Group" is under no obligation to update the current information contained on this Earning Presentation and any opinions expressed in it is subject to change without any prior notice by the "Group".

This presentation may include statements that are, or may be deemed to be, "forward-looking statements" with respect to the Company's financial position, results of operations and business. Information on the Company's plans, intentions, expectations, assumptions, goals and beliefs are for general update only and do not constitute or form part of any invitation or inducement to engage in any investment activity, nor does it constitute an offer or invitation or recommendation to buy or subscribe for any securities in any jurisdiction, or an offer or invitation or recommendation in respect of buying, holding or selling any securities of the "Group".



## Thank you ...

Saudi Tadawul Group

Tel: +966 (0) 11 218 9299

Email: investorrelations@tadawulgroup.sa

P.O. Box 12211-3388

Address: 6897 King Fahd Road – Al Ulaya, Riyadh

Kingdom of Saudi Arabia

www.tadawulgroup.sa



