

Weekly Stock Market Ownership and Trading Activity Report





Market Reports

Week Ending 31 - October - 2024



Definitions

Weekly Stock Market Ownership and Trading Activity Report

Definitions



Nationality	Investor Type	Description
	Individuals*	Saudi Individuals have been classified under 4 categories as defined below:
	Retail	Retail investors are Saudi individuals , excluding IPIs (see below) and HNWIs.
	High Net Worth Investors (HNWIs)	HNWIs are Saudi individuals who have had an average portfolio size of SAR 1m (and above) for the preceding 12 months, excluding IPIs (see below).
	Individual Professional Investors (IPIs)	IPIs are Saudi individuals who have had an average portfolio size of SAR 50m (and above) for the preceding 12 months and a portfolio turnover ratio of not more than 4 times annually.
Saudi	Individual DPMs	Saudi individual investment account in which the manager (Authorized Person) makes the buy/sell decisions for its client without referring to the account owner (based on to the agreed terms between them).
	Institutions	Saudi Institutions have been classified under 4 categories as defined below:
	Corporates	Saudi company with a commercial registration permitting its investment in the stock market .
	Mutual Funds	A mutual fund managed by an Authorized Person and licensed by the CMA.
	Government Related Entities (GREs)	A Government entity or a supranational authority recognized by the CMA.
	Institutional DPMs	Saudi institutional investment account in which the manager (Authorized Person) makes the buy/sell decisions for its client without referring to the account owner (based on to the agreed terms between them).
	Individuals*	GCC natural person
GCC	Institutions	GCC legal person with a commercial registration certificate (corporate or mutual fund), in addition to GCC government entities.
	GCC DPMs	GCC investment account (institutional or individual) in which the manager (Authorized Person) makes the buy/sell decisions for its client without referring to the account owner (based on to the agreed terms between them).
	SWAP Holders	Authorized Person with the permission to enter into SWAP agreements to transfer the economic benefits of its ownership of shares in Saudi companies listed on the Saudi Stock Exchange to its non-resident foreign clients.
	Foreign Residents & Others	Investors with valid residency permit (Iqama) and others (excluding SWAP, QFI, DPM & Strategic Investors)
Foreign	QFIs	Qualified Foreign Institutional investors registered with the CMA in accordance with the QFI Rules, to invest in shares listed on the Saudi Stock Exchange.
	Foreign DPMs	Foreign resident investment account in which the manager (Authorized Person) makes the buy/sell decisions for its client without referring to the account owner (based on to the agreed terms between them).
	Strategic Investors	Foreign investors considered founders and partners of Saudi listed companies.

*Nomu-Parallel Market Individual Investors Individuals who fulfill any of the following:

- Conducted transactions not less than SAR 40m, and not less than 10 transaction in each quarter during last 12 months.
- Have an average portfolio size of SAR 5m for the preceding 12 months
- Worked for at least 3 years in financial sectors.
- Hold General Securities Qualification Certificate which is recognized by the Authority.
- Holds professional certificate that is related to securities business and accredited by an internationally recognized entity



Main Market - Value Traded & Ownership Breakdown

Value Traded (by Nationality and Investor Type)



Main Market Value Traded Breakdown - By Nationality and Investor Type

	Investor Type	Buy		Sel	l e	Net Value Traded			
Nationality		SAR	% of Total Buys	SAR	% of Total Sells	SAR (Buy - Sell)	Difference (% Buy - % Sell)		
	Individuals:								
	Retail	11,859,148,797	38.49%	11,231,142,239	36.45%	628,006,557	2.04%		
	HNWIs	6,237,089,082	20.24%	6,135,594,119	19.91%	101,494,964	0.33%		
	IPIs	633,459,181	2.06%	849,739,426	2.76%	-216,280,244	-0.70%		
	Individual DPMs	108,660,882	0.35%	539,506,918	1.75%	-430,846,036	-1.40%		
	Sub Total (Individuals)	18,838,357,943	61.14%	18,755,982,702	60.87%	82,375,241	0.27%		
Saudi	Institutions:								
	Corporates	1,714,523,352	5.56%	1,216,784,964	3.95%	497,738,388	1.62%		
	Mutual Funds	1,170,526,609	3.80%	1,594,825,703	5.18%	-424,299,094	-1.38%		
	GRE's	62,278,000	0.20%	424,711,748	1.38%	-362,433,748	-1.18%		
	Institution DPMs	54,036,297	0.18%	117,473,008	0.38%	-63,436,712	-0.21%		
	Sub Total (Institutions)	3,001,364,258	9.74%	3,353,795,423	10.89%	-352,431,165	-1.14%		
	Total Saudi Investors	21,839,722,201	70.88%	22,109,778,125	71.76%	-270,055,925	-0.88%		
	Individuals	72,231,289	0.23%	98,655,005	0.32%	-26,423,716	-0.09%		
GCC	Institutions	319,812,274	1.04%	264,519,310	0.86%	55,292,964	0.18%		
GCC	GCC DPMs	3,491,680	0.01%	3,442,675	0.01%	49,006	0.00%		
	Total GCC Investors	395,535,244	1.28%	366,616,991	1.19%	28,918,253	0.09%		
	SWAP Holders	26,209,967	0.09%	52,566,071	0.17%	-26,356,104	-0.09%		
	Foreign Residents & Others	759,555,567	2.47%	712,810,324	2.31%	46,745,242	0.15%		
	QFIs	7,789,219,915	25.28%	7,566,810,062	24.56%	222,409,854	0.72%		
Foreign	Foreign DPMs	358,711	0.00%	2,336,944	0.01%	-1,978,233	-0.01%		
	Strategic Investor	316,912	0.00%	0	0.00%	316,912	0.00%		
	Total Foreign Investors	8,575,661,072	27.83%	8,334,523,401	27.05%	241,137,672	0.78%		
Grand Total		30,810,918,517	100.00%	30,810,918,517	100.00%				

Value Traded (by Investor Classification)



Main Market Value Traded Breakdown - By Investor Classification											
	Buy		Sel	l e	Net Value Traded						
Investor Classification	SAR	% of Total Buys	SAR	% of Total Sells	SAR (Buy - Sell)	Difference (% Buy - % Sell)					
Institutional	11,882,893,782	38.57%	12,632,716,829	41.00%	-749,823,047	-2.43%					
Non-Institutional	18,928,024,735	61.43%	18,178,201,688	59.00%	749,823,047	2.43%					
Grand Total	30,810,918,517	100.00%	30,810,918,517	100.00%							

Definitions

Institutional:

Refers to investors with institutional behavior including GREs, Saudi Corporates, Saudi Mutual Funds, Saudi and Non-Saudi DPMs, Saudi Individual Professional Investors (IPI), SWAP Holders, Foreign Strategic Partners and Qualified Foreign Investors (QFI).

Non Institutional:

Refers to investors with non-institutional behavior including Saudi Retail Investors, Saudi High Net Worth Investors (HNWI), GCC Individuals and Foreign Residents.

Ownership Value (by Nationality and Investor Type)

287,748,470

76,477,640,574

2.535.871.161

11.718.014.220

328,831,190,625

13.489.052.558

49.135.664.964

405,709,793,529

9,979,812,276,989

0.00%

0.03%

0.12%

3.29%

0.14%

0.49%

4.07%

100.00%

0.01%

0.08%

0.35%

9.96%

0.41%

0.00%

100.00%

291,909,269

76,710,852,371

2.582.593.724

11.860.985.011

331,299,418,711

13.126.330.399

48.327.360.596

407,196,688,442

10,013,232,604,594

0.00%

0.77%

0.03%

0.12%

3.31%

0.13%

0.48%

4.07%

100.00%

0.01%

1.44%

0.08%

0.35%

9.95%

0.39%

0.00%

10.77%

100.00%

4,160,799

233,211,797

46.722.563

142.970.791

2,468,228,086

-362.722.159

-808.304.368

1,486,894,912

33,420,327,605

0.00%

0.00%

0.00%

0.01%

0.00%

-0.01%

0.00%

0.00%

0.00%

-0.01%

-0.01%

0.00%

-0.02%



Main Market Ownership Breakdown - By Nationality and Investor Type As of 24 October 2024 **Weekly Change** As of 31 October 2024 Ownership Ownership Ownership **Nationality Investor Type Holding Value Holding Value △ Holding Value** (SAR) Free Float (SAR) (SAR) Δ FreeFloat Issued **Issued** Free Float Δ Issued (%) Retail 164,676,249,483 1.65% 4.81% 160,519,164,415 1.60% 4.65% -4,157,085,069 -0.05% -0.16% **HNWIs** 269,122,940,968 2.70% 7.81% 271,860,037,669 2.72% 7.82% 2,737,096,701 0.02% 0.01% **IPIs** 494,436,736,109 4.95% 11.00% 506,894,441,639 5.06% 11.25% 12,457,705,530 0.11% 0.25% Individual DPMs 11,304,728,176 0.11% 0.33% 11,077,806,656 0.11% 0.32% -226,921,520 0.00% -0.01% Sub Total (Individuals) 950,351,450,379 Saudi 1,776,211,288,323 17.80% 41.98% 1,787,527,535,737 17.85% 41.99% 11,316,247,414 0.05% 0.01% Corporates 308,887,577,659 3.10% 7.49% 311,851,622,813 3.11% 7.48% 2,964,045,154 0.02% -0.01% Mutual Funds GRE's 6,424,017,929,909 64.37% 64.21% 13.07% 5,795,694,408 -0.16% -0.07% 13.15% 6,429,813,624,317 Institution DPMs 48,967,392,258 0.49% 1.20% 49,780,830,536 0.50% 1.21% 813,438,278 0.01% 0.01% Sub Total (Institutions) 8,558,084,188,150 8,578,973,613,403 85.68% 20,889,425,253 Total Saudi Investors 9,497,624,842,886 95.17% 87.77% 9,529,325,063,782 95.17% 31,700,220,896 0.03% Individuals 4,326,998,224 0.04% 0.13% 4,333,097,577 0.04% 0.13% 6,099,353 0.00% 0.00% 71,862,893,880 0.72% 1.30% 72,085,845,525 0.72% 1.30% 222,951,645 0.00% -0.01%

*Excluding	corporate	actions

Grand Total

Institutions

GCC DPMs

Total GCC Investors

Foreign Residents & Others

SWAP Holders

Foreign DPMs

Strategic Investors

Total Foreign Investors

GCC

Foreign

Ownership Value (by Investor Classification)



Main Market Ownership Breakdown - By Investor Classification											
Investor Classification	As of 24 C	ctober 202	4	As of 31 October 2024				Weekly Change			
		Ownership			Ownership				Ownership		
	Holding Value (SAR)	Issued (%)	FreeFloat (%)	Holding Value (SAR)	Issued (%)	FreeFloat (%)		∆ Holding Value (SAR)	Δ Issued (%)	Δ FreeFloat (%)	
Institutional	9,529,968,074,094	95.49%	86.90%	9,564,659,319,923	95.52%	87.06%		34,691,245,829	0.03%	0.15%	
Non-Institutional	449,844,202,895	4.51%	13.10%	448,573,284,672	4.48%	12.94%		-1,270,918,224	-0.03%	-0.15%	
Grand Total	9,979,812,276,989	100.00%	100.00%	10,013,232,604,594	100.00%	100.00%		33,420,327,605			


Definitions

Institutional:

Refers to investors with institutional behavior including GREs, Saudi Corporates, Saudi Mutual Funds, Saudi and Non-Saudi DPMs, Saudi Individual Professional Investors (IPI), SWAP Holders, Foreign Strategic Partners and Qualified Foreign Investors (QFI).

Non Institutional:

Refers to investors with non-institutional behavior including Saudi Retail Investors, Saudi High Net Worth Investors (HNWI), GCC Individuals and Foreign Residents.



Nomu-Parallel Market - Value Traded &Ownership Breakdown

Weekly Report – Nomu-Parallel Market





Nomu-Parallel Market Value Traded Breakdown - By Nationality and Investor Type

				71					
Nationality	Investor Type	Buy		Sell		Net Value Traded			
		SAR	% of Total Buys	SAR	% of Total Sells		SAR (Buy - Sell)	Difference (% Buy - % Sell)	
	Individuals	269,340,142	87.73%	228,011,007	74.27%		41,329,135	13.46%	
o "	Corporates	9,086,306	2.96%	31,706,077	10.33%		-22,619,770	-7.37%	
Saudi	Institution	2,565,934	0.84%	20,134,524	6.56%		-17,568,590	-5.72%	
	Total Saudi Investors	280,992,383	91.53%	279,851,608	91.16%		1,140,775	0.37%	
	Individuals	0	0.00%	0	0.00%		0	0.00%	
GCC	Institutions	53,427	0.02%	3,030,524	0.99%		-2,977,097	-0.97%	
	Total GCC Investors	53,427	0.02%	3,030,524	0.99%		-2,977,097	-0.97%	
	SWAP Holders	46,608	0.00	57,945	0.02%		-11,337	0.00%	
Familian	Foreign Residents	8,418,286	2.74%	8,256,699	2.69%		161,587	0.05%	
Foreign	QFIs	17,487,705	5.70%	15,801,632	5.15%		1,686,073	0.55%	
	Total Foreign Investors	25,952,599	8.45%	24,116,277	7.86%		1,836,322	0.60%	
Grand Total		306,998,409	100.00%	306,998,409	100.00%				

Nomu-Parallel Market Value Traded Breakdown - By Investor Classification

<u> </u>											
large star Olera Martin	Buy		Sell		Net Value Traded						
Investor Classification	SAR % of Total		SAR	% of Total Sells	SAR (Buy - Sell)		Difference (% Buy - % Sell)				
Institutional	29,239,980	9.52%	70,730,702	23.04%		-41,490,722	-13.51%				
Non-Institutional	277,758,428	90.48%	236,267,707	76.96%		41,490,722	13.51%				
Grand Total	306,998,409	100.00%	306,998,409	100.00%							

Institutional:

Refers to investors with institutional behavior including Saudi Corporates and Institutions (GREs & Mutual Funds), GCC Institutions (GREs, Corporate & Mutual Funds), SWAP Holders, and Qualified Foreign Investors (QFI).

Non Institutional:

Refers to investors with non-institutional behavior including Qualified Saudi and GCC Individuals and Qualified Foreign Residents.

Weekly Report – Nomu-Parallel Market





Nationality		As of 24 October 2024			As of 31	October 202	4	Weel	dy Change	
	Investor Type	Holding Value	Ownership		Holding Value	Ownership		Δ Holding Value	Δ Ownership (%)	
		(SAR)	Issued (%)	FreeFloat (%)	(SAR)	Issued (%)	FreeFloat (%)	(SAR)	Δ Issued (%)	Δ FreeFloat (%)
Saudi	Individuals	38,062,824,929	64.71%	64.00%	38,601,658,105	64.74%	64.03%	538,833,176	0.02%	0.04%
	Corporates	17,369,378,228	29.53%	29.22%	17,600,889,912	29.52%	29.20%	231,511,684	-0.01%	-0.03%
	Institution	2,135,535,591	3.63%	2.75%	2,156,558,150	3.62%	2.74%	21,022,560	-0.01%	-0.01%
	Total Saudi Investors	57,567,738,748	97.87%	95.98%	58,359,106,168	97.87%	95.97%	791,367,420	0.00%	0.00%
	Individuals	106,965,047	0.18%	0.33%	106,631,105	0.18%	0.32%	-333,942	0.00%	-0.01%
GCC	Institutions	148,772,762	0.25%	0.47%	150,740,696	0.25%	0.47%	1,967,934	0.00%	0.00%
	Total GCC Investors	255,737,808	0.43%	0.80%	257,371,800	0.43%	0.79%	1,633,992	0.00%	-0.01%
	SWAP Holders	91,193,267	0.16%	0.30%	90,544,039	0.15%	0.29%	-649,228	0.00%	-0.01%
Familian	Foreign Residents	487,800,880	0.83%	1.56%	496,073,852	0.83%	1.57%	8,272,972	0.00%	0.01%
Foreign	QFls	416,876,767	0.71%	1.36%	426,191,096	0.71%	1.37%	9,314,329	0.01%	0.01%
	Total Foreign Investors	995,870,914	1.69%	3.22%	1,012,808,987	1.70%	3.23%	16,938,073	0.01%	0.01%
Grand To	otal	58,819,347,470	100.00%	100.00%	59,629,286,954	100.00%	100.00%	809,939,485		

Nomu-Parallel Market Ownership Breakdown - By Investor Classification												
Investor Classification	As of 24 October 2024			As of 31 October 2024				Weekly Change				
	Holding Value	Ownership (%)		Holding Value	Ownership (%)			Δ Holding Value	Ownership			
	(SAR)	Issued (%)	FreeFloat (%)	(SAR)	Issued (%)	FreeFloat (%)		(SAR)	Δ Issued (%)	Δ FreeFloat (%)		
Institutional	20,161,756,614	34.28%	34.11%	20,424,923,893	34.25%	34.07%		263,167,279	-0.02%	-0.04%		
Non-Institutional	38,657,590,856	65.72%	65.89%	39,204,363,062	65.75%	65.93%		546,772,206	0.02%	0.04%		
Grand Total	58,819,347,470	100.00%	100.00%	59,629,286,954	100.00%	100.00%		809,939,485				

Institutional:

Refers to investors with institutional behavior including Saudi Corporates and Institutions (GREs & Mutual Funds), GCC Institutions (GREs, Corporate & Mutual Funds), SWAP Holders, and Qualified Foreign Investors (QFI).

Non Institutional:

Refers to investors with non-institutional behavior including Qualified Saudi and GCC Individuals and Qualified Foreign Residents.





